
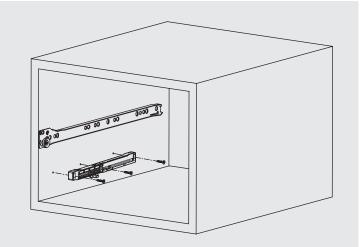
Sambox

Soft Close Mechanism

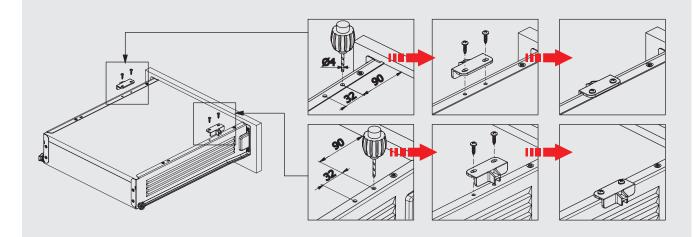


- \bullet It is used to add soft closing function to Sam Box drawers
- Same product can be used at right and left sides
- It is advised to use two products for each drawer

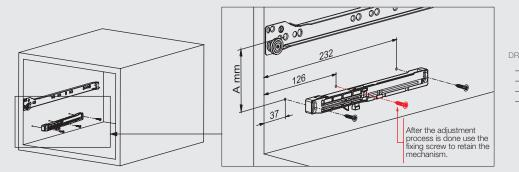
Soft Close Mechanism		
Packing Type	Colour	Code
1 Set	Grey	6500672



Drive Part Assembly



Soft Close Mechanism Assembly



DRAWER HEIGTH	FITTING PINS a (mm)
54	26
86	58
118	90
150	122